Mariner Bridge Investments Limited

UBS Emerging Companies Conference

Mark Phillips,
Managing Director

October 2007









Agenda

- Background
- Business Model
- Board and Management
- Performance
- Investment Portfolio
- Capital Management
- Outlook

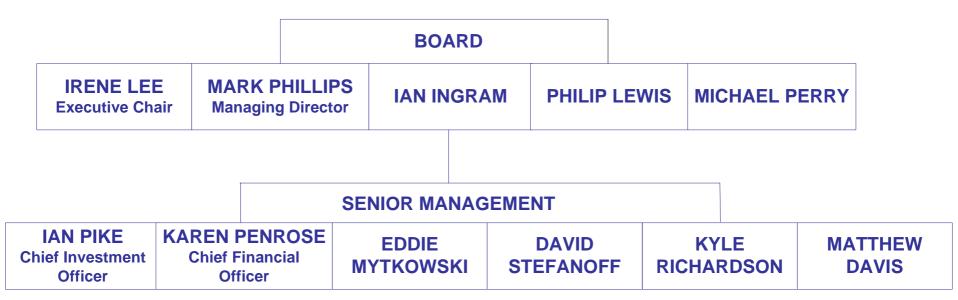
Background

- October 2006 : Mariner Wealth Management renamed Mariner Bridge Investments
- Financial services company that lends to, & invests in, structured finance transactions
- Most transactions backed by real assets or cashflow
- Core asset classes
 - > property
 - > infrastructure
 - shipping
 - > aircraft

Business Model

- ➤ High absolute return investor : Average IRR above 15% pa
- Strong cashflow from investments average life 3 to 4 years
- ➤ EPS growth via scalable opex, leverage, portfolio growth and investment upsides
- Transaction partnerships with originators expert in targeted asset classes
- Responsive decision-making within robust risk management framework
- Investments diversified by asset class, counterparty, location & maturity

Board and Management



Board and management has 5% interest in equity of the Company

Balance Sheet

25 Sept '07 AUD

Investments 317m

Working Capital <u>16m</u>

Total Assets 333m

Funded by:

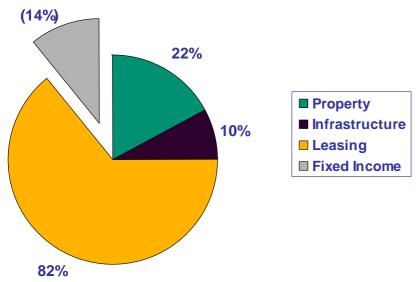
Borrowings 71m

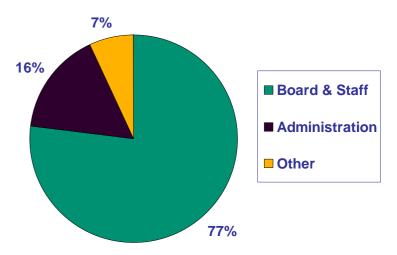
SHF 262m

Performance

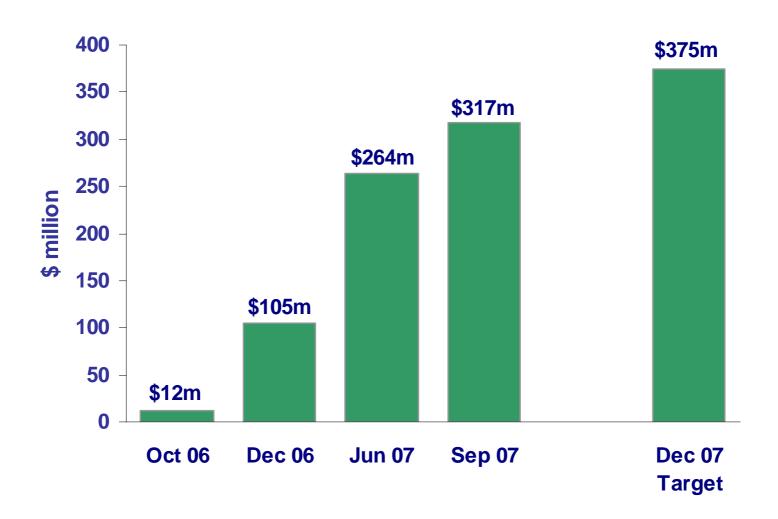
2007 NPAT	\$4.1 million
ROI	21% pa
Cash Coverage of Income	76%
First Dividend	2.3 cents, fully franked







Investment Portfolio

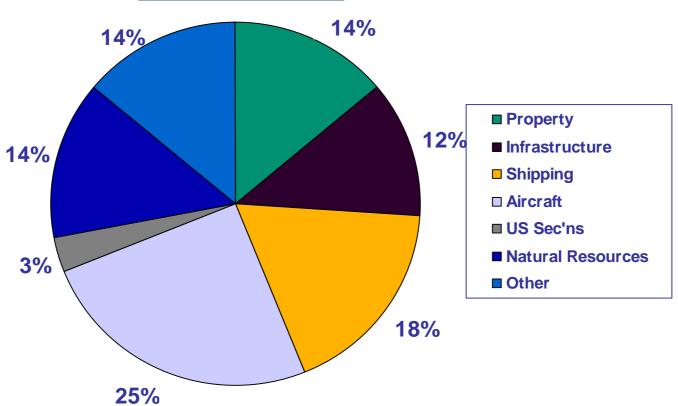


Investment Portfolio

Property	Five senior & mezzanine loans secured against property in Aust & US
Infrastructure	Investments in German wind & Spanish solar farms, & loans to US water business & Aust pipeline
Leasing	Investments supported by tangible assets leased to creditworthy counterparties
	Aviation – four senior & mezzanine loans secured by over 30 aircraft
	Shipping – four investments supported by over 15 vessels
	Office equipment – loan secured by leases over IT equipment
Fixed Income	Senior and subordinated loans to range of industries
	Natural resources – two senior, secured loans to Australian listed, cashflow producing resource companies
	US securitisations – seven equity and debt investments (book value \$11m)
	Other – three loan-based investments secured by high cashflow businesses

Investment Portfolio





Currencies: USD 62% / Euro 9% / AUD 29%

Avg Term : 3-4 years Avg Size : AUD10m

Capital Management



Outlook

- New transaction pipeline healthy: Expect investments to reach \$375m by Dec 07
- ➤ NPAT for 1H '07 expected to be materially higher than 2H '06, which was \$4.0m
- NPAT for FY08 expected toward lower end of analyst forecasts (EPS should exceed 11 cents)